# RE-101 HDMI to HDMI Repeater (V1.3)

**Operation Manual** 



## **TABLE OF CONTENTS**

1.	Introduction	1
2.	Features	1
3.	Package Contents	1
4.	Operation Controls and Functions	1
	4.1 Front Panel	1
	4.2 Rear Panel	1
5.	Connection and Installation	2
6.	Specifications	2

#### 1. Introduction

This is the most advanced solution for HDMI to HDMI signal repeater. This is compatible with HDMI v1.3 specifications, a cutting-edge technology which defines the supports to transfer Deep Color (12 bits/color) video and new lossless compressed (Dolby TrueHD, Dolby Digital Plus and DTS-HD Master Audio) digital audio, with a high bandwidth up to 225MHz. The HDMI v1.3 Distribution Amplifier also does signal amplification and equalization, so as to provide high performance I/O of audio and video through HDMI cables for a distance up to 15 meters each side at 1080p@60Hz.

#### 2. Features

- HDMI 1.3, HDCP 1.1 and DVI1.1 compliant
- Supports digital video formats in Deep Color Mode at up to 36 bits (12bits/color) and new lossless compressed (Dolby TrueHD, Dolby Digital Plus and DTS-HD Master Audio) digital audio
- Supports equalize and recover incoming TMDS data before re-transmitting them with optimal quality regardless of the incoming signal quality
- Supports high definition input up to 1080p@60Hz, output resolution follows input. The distances up to 15 meters each side and can cascaded more then 4 layers
- Full HDCP Compliant
- Supports CEC function
- Easy to install and to operate

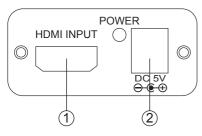
## 3. Package Contents

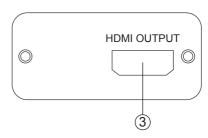
- HDMI to HDMI Repeater
- 5V DC power supply adaptor
- Operation Manual

## 4. Operation Controls and Functions

#### 4.1. Front Panel

### 4.2. Rear Panel

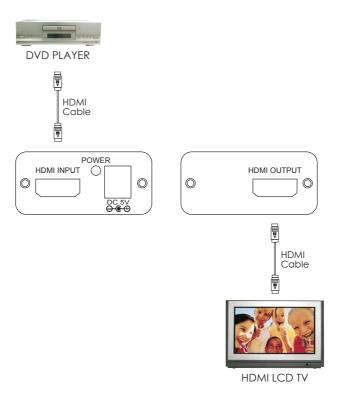




- 1. HDMI input: Connect the HDMI input port to the HDMI output port of your source equipment such as DVD player or set-top-box.
- 2. Power: Plug the 5VDC power supply into the unit and connect the adaptor to AC wall outlet.

③. HDMI output: Connect the HDMI output port to the HDMI input port of your display or next to the HDMI transmitter box.

#### 5. Connection and Installation



## 6. Specifications

Input Port 1 x HDMI Output Port 1 x HDMI

Power Supply 5V/2.6A DC (US/EU standards,

CE/FCC/UL certified)

Dimensions (mm)  $50(W) \times 52(D) \times 23(H)$ 

Weight(g) 62

Chassis Material Aluminum
Silkscreen Color Black
Operating Temperature 0°C ~ 40°C